

date 02/10/2012

page 1 of 3

SERIES: SD-XXBV | DESCRIPTION: STANDARD DIN CONNECTOR

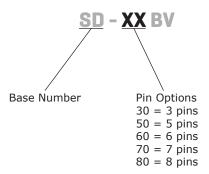
FEATURES

- PCB mount
- vertical
- shielded





PART NUMBER KEY



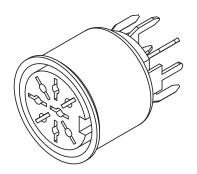
SPECIFICATIONS

parameter	conditions/description	min	typ	max	units
rated input voltage			24		Vdc
rated input current				1	Α
contact resistance				30	mΩ
insulation resistance	at 500 Vdc	100			ΜΩ
voltage withstand	50/60 Hz at 0.5 A for 1 minute			500	Vac
insertion and withdrawl force	е	0.5		5.5	kg
operating temperature		-20		60	°C
storage temperature		-25		70	°C
life		5,000		cycles	

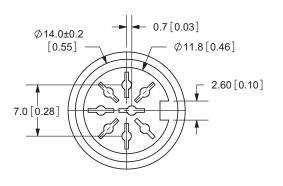
MECHANICAL DRAWINGS

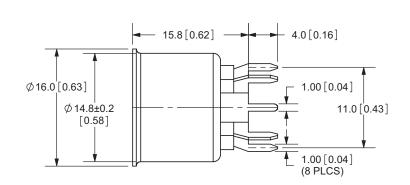
units: mm[inches]

TOLERANCE: ±0.5mm



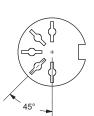
	MATERIAL	PLATING
contact terminals (1~8)	brass	silver
sleeve	PBS	silver
cover	iron sheet	nickel
mouth bushing	PBT-94V0 G15	



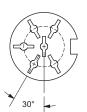


SD-30BV

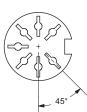
SD-50BV



SD-60BV

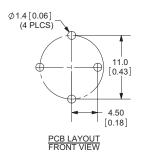


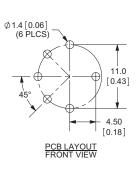
SD-70BV

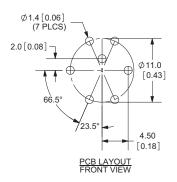


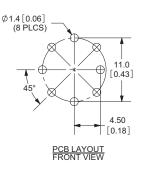


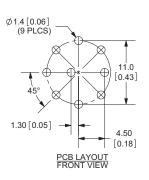
45











REVISION HISTORY

rev.	description	date
1.0	initial release	02/23/2006
1.01	new template applied	02/10/2012

The revision history provided is for informational purposes only and is believed to be accurate.



Headquarters 20050 SW 112th Ave. Tualatin, OR 97062 800.275.4899

Fax 503.612.2383 cui.com techsupport@cui.com

CUI offers a one (1) year limited warranty. Complete warranty information is listed on our website.

CUI reserves the right to make changes to the product at any time without notice. Information provided by CUI is believed to be accurate and reliable. However, no responsibility is assumed by CUI for its use, nor for any infringements of patents or other rights of third parties which may result from its use.